Blind Multivariable ARMA Subspace Identification \star

Chengpu Yu^a, Michel Verhaegen^a

^aDelft Center for Systems and Control, Delft University of Technology, Delft 2628CD, Netherlands

Abstract

In this paper, we study the deterministic blind identification of multiple channel state-space models having a common unknown input using measured output signals that are perturbed by additive white noise sequences. Different from traditional blind identification problems, the considered system is an autoregressive system rather than an FIR system; hence, the concerned identification problem is more challenging but possibly having a wider scope of application. Two blind identification methods are presented for multi-channel autoregressive systems. A cross-relation identification method is developed by exploiting the mutual references among different channels. It requires at least three channel systems with square and stably invertible transfer matrices. Moreover, a general subspace identification method is developed for which two channel systems are sufficient for the blind identification; however, it requires the additive noises to have identical variances and the transfer matrices having no transmission zeros. Finally, numerical simulations are carried out to demonstrate the performance of the proposed identification algorithms.

Key words: State-space representation, blind identification, cross-relation equation.

1 Introduction

Blind system identification is to estimate transfer functions using only output observations with some a priori knowledge of the system model and system input [7, 19, 27, 28]. Since only system outputs are required for the identification problems, it has a broad range of potential applications. For instance, the identification of networked systems with unknown disturbed signals [15, 23] and the blind deblurring for the biomedical or optical imaging [4, 25].

This paper deals with the blind identification of multivariate or multi-input-multi-output (MIMO) autoregressive systems for which the system inputs are deterministic but unknown. Conventional blind MIMO system identification requires to identify the transfer matrix and separate multiple sources. Here, we only concern the transfer matrix estimation part, so there may exist a matrix ambiguity for the identification result [1, 11]. To date, most the existing deterministic blind MIMO system identification studies are based on FIR settings [17, 1, 11], and limited work has been done on ARMA systems [29, 18]. In the present paper, we shall investigate the blind identification of state-space represented MIMO systems.

The blind deconvolution of dynamical systems using state-space approaches was reviewed in [29], where the involved cost functions, such as maximum entropy, minimum mutual information and maximum high-order cumulant, are non-convex. Due to the non-convex property, the gradient-descent type of optimization algorithms may get stuck in local optima. In this paper, we use ideas from subspace identification [16, 21] to avoid the above mentioned non-convex optimization problems, since the subspace methods do not need to parameterize the model but using reliable linear algebraic calculations such as QR and SVD decompositions.

In this paper, we present two blind identification methods for multi-channel systems in state-space forms. A cross-relation identification method is developed for systems with square and stably invertible transfer matrices. The blind identification problem for this type of systems can be recasted into a classic errors-in-variables identification problem, which can then be solved using classic subspace identification methods [16, 21]. One advantage of the cross-relation method is that the involved measurement noises can be spatially correlated and may not have identical variances. Moreover, a subspace-based identification algorithm is developed for

^{*} The work of Dr. C. Yu and Prof. M. Verhaegen is sponsored by the European Research Council, Advanced Grant Agreement No. 339681.

Email addresses: c.yu-4@tudelft.nl (Chengpu Yu), M.Verhaegen@tudelft.nl (Michel Verhaegen).

the multi-channel systems with tall (possibly not stably invertible) transfer matrices by exploiting zero and pole diversities of the multiple channels. For these two blind identification methods, their associated blind identifiability conditions are provided.

The numerator and denominator polynomial matrices of an ARMA system are usually coupled together, so the associated identification problem is challenging. To deal with this identification problem, prior knowledge of the system input has been adopted in traditional identification methods, such as piecewise-smooth input [2, 24], white-noise input [20, 26, 27], periodically modulated input [8] and finite-alphabetic input [18]. In the proposed subspace identification methods, we do not use any prior knowledge of the system input except its persistent excitation property. The proposed identification methods are derived based on the fact that: a square transfer matrix generically possesses transmission zeros, while an augmented transfer matrix constructed by stacking two square transfer matrices generically possesses no transmission zeros.

The rest of the paper is organized as follows. Section 2 describes the multivariate blind system identification problem. Section 3 gives some preliminaries on the identifiability of two-channel autoregressive systems. Section 4 provides a method for blindly estimating the characteristic polynomials of multiple channel systems. This characteristic-polynomial estimation method will be used in the two blind identification algorithms that are developed in Section 5. Section 6 shows two simulation examples, followed by the conclusions in Section 7.

The following notation is adopted throughout the paper. $\mathcal{E}(\cdot)$ denotes the mathematical expectation. $\delta(\cdot)$ stands for the Dirac delta function. H(q) represents the transfer function of a system with impulse response h(k) in time domain, and q^{-1} is the backward shift operator. The upper case letter A denotes a matrix, and $\operatorname{vec}(A)$ represents the vectorization of A. The superscripts T and $^{-1}$ stand for the matrix transpose and inverse, respectively. $||A||_F$ denotes the Frobenius norm of A. det(A) and $\operatorname{adj}(A)$ represent the determinant and adjoint matrices of A, respectively. I is the identity matrix of appropriate dimension.

$\mathbf{2}$ **Problem formulation**

We consider the multiple channel systems in state-space forms as follows:

$$\begin{aligned} x_i(k+1) &= A_i x_i(k) + B_i s(k) \\ y_i(k) &= C_i x_i(k) + D_i s(k) + w_i(k), \quad i = 1, \cdots, L, \end{aligned}$$
(1)

where $s(k) \in \mathbb{R}^m$ is a common source signal, $w_i(k) \in$ $\mathbb{R}^p, x_i(k) \in \mathbb{R}^n$ and $y_i(k) \in \mathbb{R}^p$ are respectively the measurement noise, system state and output of the *i*th channel system, and A_i, B_i, C_i, D_i are real system matrices of appropriate dimensions.

In stating the assumptions that will be used in solving the blind identification problem in this paper, use will be made of the following definition.

Definition 1 The input sequence s(k) is persistently exciting of order n_s if and only if for any positive integer k, there exists an integer N such that the matrix

$$\begin{bmatrix} s(k+1) & s(k+2) & \cdots & s(k+N) \\ s(k+2) & s(k+3) & \cdots & s(k+N+1) \\ \vdots & \vdots & \ddots & \vdots \\ s(k+n_s) & s(k+n_s+1) & \cdots & s(k+N+n_s-1) \end{bmatrix}$$

has full row rank.

For the systems in (1), the following standard assumptions are made.

- A1. The system input s(k) is persistently exciting of any finite order.
- A2. The matrix pair (A_i, B_i) is controllable and (C_i, A_i) is observable for $i \in \{1, \dots, L\}$.
- A3. A_i is stable and D_i has full column rank for $i \in$ $\{1, \dots, L\}.$ A4. The additive white noise $w_i(k)$ is independent of
- s(k) and x(0), and satisfies that

$$\mathcal{E}(w_i(k)w_i^T(k-\tau)) = \sigma^2 \delta(i-j)\delta(\tau) \cdot I,$$

where $i, j \in \{1, \cdots, L\}$.

Assumption A1 assures that the concerned systems can be fully excited. Assumption A2 indicates that the concerned systems in state-space forms are minimal realizations. It is assumed in Assumption A3 that all eigenvalues of A_i have amplitudes less than one, indicating that the effect of the current state on the future outputs decays along with the increase of time. In addition, the dimension of the system output is larger than or equal to that of the system input, namely $p \ge m$.

The *problem of interest* is to blindly identify the system matrices $\{A_i, B_i, C_i, D_i\}$ up to a matrix ambiguity based on only the system observations $\{y_i(k)\}_{i=1}^L$. It is noted that the "up to a matrix ambiguity" is different from "up to a similarity transformation" which is commonly used in state-space system identification. Suppose that the true transfer matrix of the *i*-th channel is $H_i(q) =$ $C_i(qI - A_i)^{-1}B_i + D_i$. Determination up to a matrix ambiguity means that the estimated transfer matrix has the form $\hat{H}_i(q) = H_i(q)\Gamma$ with Γ a non-singular matrix, while determination up to a similarity transformation indicates that the estimated transfer matrix still equals the true transfer matrix.

Generally, there are many matrix fraction description (MFD) forms for each single-channel system. If $H_i(q) = N_i(q)R_i^{-1}(q)$ with deg [det $(R_i(q))$] = n is one MFD form of the *i*-th transfer matrix, then $H_i(q) = (N_i(q)C(q)) (C^{-1}(q)R_i^{-1}(q))$ for any unimodular matrix C(q) is another MFD form with deg [det $(R_i(q)C(q))$] = n. Since C(q) can be any unimodular matrix, the numerator and denominator polynomial matrices of $H_i(q)$ cannot be determined up to a constant matrix ambiguity. To cope with this problem, in this paper, the *i*-th transfer matrix is represented in the form $H_i(q) = \frac{Q_i(q)}{p_i(q)}$, where $p_i(q) = \det(qI - A_i)$ is a monic characteristic polynomial and $Q_i(q)$ is a polynomial matrix having the same size as $H_i(q)$.

3 Preliminaries on identifiability of two channel systems

The two-channel system can be considered as a basic element of the multi-channel system, so its identifiability will be investigated in this section.

Definition 2 Consider the following two-channel system without noise effect:

$$y_1(k) = H_1(q)s(k) y_2(k) = H_2(q)s(k),$$
(2)

where $H_i(q) = C_i(qI - A_i)^{-1}B_i + D_i$ for i = 1, 2. Given the system outputs $y_1(k)$ and $y_2(k)$, the above two-channel system is blindly identifiable if any solution $\{\hat{H}_1(q), \hat{H}_2(q), \hat{s}(k)\}$ to equation (2), with $\hat{H}_1(q)$ and $\hat{H}_2(q)$ having minimal realizations of order n, satisfies

$$\hat{H}_1(q) = H_1(q) \Gamma$$
$$\hat{H}_2(q) = H_2(q) \Gamma$$
$$\hat{s}(k) = \Gamma^{-1} s(k)$$

with $\Gamma \in \mathbb{R}^{m \times m}$ being a non-singular ambiguity matrix.

Denote

$$H_i(q) = C_i(qI - A_i)^{-1}B_i + D_i = \frac{Q_i(q)}{p_i(q)}$$
 for $i = 1, 2$.

The two-channel system without additive noise effect can also be written as

$$\begin{bmatrix} y_1(k) \\ y_2(k) \end{bmatrix} = \begin{bmatrix} \frac{Q_1(q)}{p_1(q)} \\ \frac{Q_2(q)}{p_2(q)} \end{bmatrix} s(k) = \underbrace{\begin{bmatrix} Q_1(q)p_2(q) \\ Q_2(q)p_1(q) \end{bmatrix}}_{G(q)} \underbrace{\frac{s(k)}{p_1(q)p_2(q)}}_{u(k)}$$
(3)

Let $G_1(q) = Q_1(q)p_2(q)$ and $G_2(q) = Q_2(q)p_1(q)$. The signal $u(k) = \frac{s(k)}{p_1(q)p_2(q)}$ is a pseudo common source signal. As shown in equation (3), the two autoregressive systems can be transformed to two FIR systems. To ensure the blind identifiability of G(q) in (3), it is necessary that the polynomial matrix G(q) is irreducible [7, Chapter 3], i.e. the matrix G(q) has full column rank for any $q \in \mathbb{C}$. The next theorem shows that this is not the case for G(q) in (3).

Theorem 1 Suppose that A_1 and A_2 are cyclic matrices [9]. Let the dimension parameters $m, p \ge 2$. Then, the polynomial matrix G(q) defined in (3) is reducible even if Assumptions A1-A3 hold and $\{p_1(q), p_2(q)\}$ are coprime.

PROOF. By the following relations for any $i \in \{1, 2\}$:

$$(qI - A_i)^{-1} = \frac{\operatorname{adj}(qI - A_i)}{\operatorname{det}(qI - A_i)}$$
$$p_i(q) = \operatorname{det}(qI - A_i),$$

 $Q_i(q)$ can be represented as

$$Q_i(q) = C_i \operatorname{adj}(qI - A_i)B_i + D_i p_i(q).$$
(4)

The polynomial matrix G(q) can be written as

$$G(q) = \begin{bmatrix} C_1 \operatorname{adj}(qI - A_1)B_1p_2(q) + D_1p_1(q)p_2(q) \\ C_2 \operatorname{adj}(qI - A_2)B_2p_1(q) + D_2p_2(q)p_1(q) \end{bmatrix}.$$
(5)

Let z_0 be a zero of $p_1(q)$, namely $p_1(z_0) = 0$. It follows that

$$G(z_0) = \begin{bmatrix} C_1 \operatorname{adj}(z_0 I - A_1) B_1 p_2(z_0) \\ 0 \end{bmatrix}.$$

In addition, it can be established that

$$\left[\operatorname{adj}(z_0 I - A_1)\right](z_0 I - A_1) = \det(z_0 I - A_1)I = 0.$$
(6)

Since A_1 is a cyclic matrix, $z_0I - A_1$ is rank deficient by one [9]. It can then be derived that $\operatorname{adj}(z_0I - A_1)$ has rank less than or equal to one, so does the matrix $C_1\operatorname{adj}(z_0I - A_1)B_1p_2(z_0)$. When the dimension parameters $m, p \geq 2$, it is obvious that $G(z_0)$ is rank deficient, namely G(q) is reducible.

Theorem 1 shows that the FIR transfer matrix G(q) in (3) cannot be identified up to a matrix ambiguity. By taking an insight in the structure of G(q), we can find that the system poles of $H_1(q)$ and $H_2(q)$ are exactly the latent roots [12] of G(q). Since the unavailability of system poles causes the two FIR systems in (3) to be unidentifiable, we shall investigate the identification of the characteristic polynomials $p_i(q)$ in Section 4.

Before proceeding to the characteristic-polynomial identification, we would like to investigate the persistent excitation properties of the system outputs $\{y_i(k)\}_{i=1}^2$ in (3), since they are essential for analyzing the system identifiability in the sequel.

The matrix form of (3) can be written as

$$\underbrace{\begin{bmatrix} Y_{2n+1,r,N}^1 \\ Y_{2n+1,r,N}^2 \end{bmatrix}}_{Y_{2n+1,r,N}} = \underbrace{\begin{bmatrix} \mathcal{G}_r^1 \\ \mathcal{G}_r^2 \end{bmatrix}}_{\mathcal{G}_r} U_{1,2n+r,N}, \tag{7}$$

where

$$Y_{2n+1,r,N}^{i} = \begin{bmatrix} y_{i}(2n+1) \cdots & y_{i}(2n+N) \\ \vdots & \ddots & \vdots \\ y_{i}(2n+r) \cdots & y_{i}(2n+r+N-1) \end{bmatrix}$$

with the superscript i denoting the channel index, the first subscript $_{2n+1}$ indicating the time index of the topleft entry, the second and third subscripts r_{N} representing the numbers of block rows and columns, respectively. The matrix $\mathcal{G}_r^i \in \mathbb{R}^{rp \times (2n+r)m}$ is defined by

with the superscript i denoting the channel index, the subscript $_r$ indicating the number of block rows, and $\{G_j^i\}_{j=0}^{2n}$ being the matrix coefficients of $G_i(q)$. In the sequel, we assume that $N \gg r$, namely $Y_{2n+1,r,N}$ in (7) is a flat matrix.

The rank property of the augmented block Toeplitz matrix \mathcal{G}_r is shown in the next lemma. Here, we make use of the following definition.

Definition 3 The $m \times m$ minors of the transfer function $H_1(q)$ are the determinants of all $m \times m$ sub-matrices of $H_1(q).$

Lemma 1 Suppose that the following assumptions hold:

- (1) Assumptions A1-A3 hold;
- (2) $H_1(q)$ and $H_2(q)$ do not share common zeros and poles;
- The poles of $H_i(q)$ for any $i \in \{1, 2\}$ do not coincide (3)with its zeros;
- (4) The greatest degree of all $m \times m$ minors of $Q_1(q)$ $\begin{bmatrix} O \\ (m) \end{bmatrix}$

(or
$$Q_2(q)$$
) equals that of $\begin{bmatrix} Q_1(q) \\ Q_2(q) \end{bmatrix}$.

Then, for any r > 2n, the rank of \mathcal{G}_r satisfies

$$rank(\mathcal{G}_r) = rm + 2n.$$

Furthermore, the rank of $Y_{2n+1,r,N}$ in (7) satisfies

$$rank(Y_{2n+1,r,N}) = rm + 2n$$

Proof of this lemma can be found in Appendix A.

Following the above analysis of two channel systems, the rank properties of single-channel systems will be derived analogously. For the *i*-th channel with $i \in \{1, 2\}$, the associated system model without measurement noise can be written as

$$y_i(k) = Q_i(q) \frac{s(k)}{p_i(q)},\tag{8}$$

where $\frac{s(k)}{p_i(q)}$ is regarded as a pseudo source signal.

Corollary 1 Suppose that Assumptions A1-A3 hold. We have that:

- (1) when p = m, rank $(Y_{2n+1,r,N}^i) = rm$. (2) when p > m and $H_i(q)$ has no transmission zeros, rank $(Y_{2n+1,r,N}^i) = rm + n$ for any r > n.

The above corollary can be proven by using the same means adopted in the proof of Lemma 1. For the sake of brevity, the proof will not be detailed here.

According to the results of Lemma 1 and Corollary 1, we $y_1(k)$ can see that the two-channel output sequence $y_2(k)$ lacks persistent excitation whenever $\{H_i(q)\}_{i=1}^2$ are square or tall. For a single channel with $p = m, y_i(k)$

is persistently exciting under some mild conditions; however, $y_i(k)$ lacks persistent excitation when p > m.

Blind identification of characteristic polyno- $\mathbf{4}$ mials

As shown in the previous section, the pole information is crucial for the blind identification of autoregressive systems. In this section, we shall investigate the identification of the characteristic polynomials of two channel systems.

Suppose that $H_1(q) = L_1^{-1}(q)N_1(q)$ with deg $[det(L_1(q))] = n$ is an MFD of the first channel system. In order to estimate the input signal from the first channel, we need to find a left inverse of $H_1(q)$, which is denoted by $\tilde{H}_1(q)$. One direct way is to represent the inverse transfer matrix in a state-space form with order n. However, one drawback of such a way is that, when the number of transmission zeros is less than n, unknown poles will be included in $\tilde{H}_1(q)$ apart from those zeros of $H_1(q)$. To this end, the inverse transfer matrix is represented in terms of an MFD form rather than the state-space form.

When D_i is strictly tall, the numerator polynomial matrix $N_i(q)$ is generically right coprime, namely it has no transmission zeros. In such a case, the left inverse of $H_i(q)$ does not possess any poles. To make it more rigorous, we make the following assumption:

A5. $H_i(q)$ has no transmission zeros for $i \in \{1, 2\}$.

Under Assumption A5 and by rational matrix theory [12], we can always find a polynomial matrix which is the left-inverse of $H_i(q)$.

Lemma 2 Suppose that Assumptions A2-A3 and A5 hold. Then, for any positive integer $K \ge 2n$, there exists an $m \times p$ polynomial matrix $E_i(q)$ of degree K such that $E_i(q)H_i(q) = I$.

PROOF. By Assumptions A2-A3, there exists a matrix fraction description $H_i(q) = L_i^{-1}(q)N_i(q)$, where deg [det $(L_i(q))$] = n and $N_i(q)$ is column reduced with its column degrees being summed up to n. Assumption A5 implies that $N_i(q)$ is right coprime. Since $N_i(q)$ is right coprime and column reduced, for any positive integer $K_0 \ge n$, there exists a polynomial matrix $\tilde{N}_i(q)$ of degree K_0 such that $\tilde{N}_i(q)N_i(q) = I$ [10, Lemma 1]. Therefore, the polynomial matrix $E_i(q) = \tilde{N}_i(q)L_i(q)$, with its degree being larger than or equal to 2n, is a left inverse of $H_i(q)$.

By Lemma 2, there exists a polynomial matrix $E_1(q)$ of degree 2n such that

$$s(k) = E_1(q) (y_1(k) - w_1(k))$$

Substituting the above equation in to the second channel yields that

$$y_2(k) = H_2(q)E_1(q)\left(y_1(k) - w_1(k)\right) + w_2(k).$$
(9)

Note that $H_2(q)E_1(q)$ in the above equation may not be a proper transfer matrix, so it may not be able to be represented in a regular (non-descriptor) state-space form. Substituting $H_2(q) = \frac{Q_2(q)}{p_2(q)}$ into equation (9) yields that

$$y_2(k) = \frac{Q_2(q)}{p_2(q)} E_1(q) (y_1(k) - w_1(k)) + w_2(k),$$

or $p_2(q) (y_2(k) - w_2(k)) = Q_2(q) E_1(q) (y_1(k) - w_1(k)),$
(10)

where $p_2(q)$ has degree n and $Q_2(q)E_1(q)$ has degree 3n. Let \mathbf{p}_2 be the coefficient vector of $p_2(q)$ and \overline{E}_1 the stacked matrix coefficients of $Q_2(q)E_1(q)$. The matrix form of (10) can then be written as

$$\begin{bmatrix} -Y_{\tau+1,3n+1,N}^{1} + W_{\tau+1,3n+1,N}^{1} \\ Y_{\tau+1,n+1,N}^{2} - W_{\tau+1,n+1,N}^{2} \end{bmatrix}^{T} \begin{bmatrix} \bar{E}_{1} \\ \mathbf{p}_{2} \otimes I \end{bmatrix} = 0,$$
(11)

where τ is a positive time index. In order to remove the noise effect in the above equation, we apply the instrumental-variable method [16] as follows:

$$\frac{1}{N} \begin{bmatrix} Y_{1,\tau,N}^{1} \\ Y_{1,\tau,N}^{2} \end{bmatrix} \begin{bmatrix} -Y_{\tau+1,3n+1,N}^{1} + W_{\tau+1,3n+1,N}^{1} \\ Y_{\tau+1,n+1,N}^{2} - W_{\tau+1,n+1,N}^{2} \end{bmatrix}^{T} \\
\times \begin{bmatrix} \bar{E}_{1} \\ \mathbf{p}_{2} \otimes I \end{bmatrix} = 0,$$
(12)

where the instrumental variable $\begin{bmatrix} Y_{1,\tau,N}^1 \\ Y_{1,\tau,N}^2 \end{bmatrix}$ and the measurement noise $\begin{bmatrix} W_{\tau+1,3n+1,N}^1 \\ W_{\tau+1,n+1,N}^2 \end{bmatrix}$ are uncorrelated, i.e.,

$$\lim_{N \to \infty} \frac{1}{N} \begin{bmatrix} Y_{1,\tau,N}^1 \\ Y_{1,\tau,N}^2 \end{bmatrix} \begin{bmatrix} W_{\tau+1,3n+1,N}^1 \\ W_{\tau+1,n+1,N}^2 \end{bmatrix} = 0.$$

Then, we have that

$$\lim_{N \to \infty} \frac{1}{N} \begin{bmatrix} Y_{1,\tau,N}^1 \\ Y_{1,\tau,N}^2 \end{bmatrix} \begin{bmatrix} -Y_{\tau+1,3n+1,N}^1 \\ Y_{\tau+1,n+1,N}^2 \end{bmatrix}^T \begin{bmatrix} \bar{E}_1 \\ \mathbf{p}_2 \otimes I \end{bmatrix} = 0.$$
(13)

Let the QR factorization be given:

$$\frac{1}{N} \begin{bmatrix} Y_{1,\tau,N}^1 \\ Y_{1,\tau,N}^2 \end{bmatrix} \begin{bmatrix} -Y_{\tau+1,3n+1,N}^1 \\ Y_{\tau+1,n+1,N}^2 \end{bmatrix}^T = U \begin{bmatrix} R_{11,N} & R_{12,N} \\ 0 & R_{22,N} \end{bmatrix},$$
(14)

where U matrix consisting of (4n + 2)p orthonormal column vectors, $R_{11,N} \in \mathbb{R}^{(3n+1)p \times (3n+1)p}$, $R_{22,N} \in \mathbb{R}^{(n+1)p \times (n+1)p}$. Substituting equation (14) into (13) yields that

$$\lim_{N \to \infty} R_{22,N} \left(\mathbf{p}_2 \otimes I \right) = 0.$$
 (15)

Since $p_2(q)$ is a monic polynomial of degree n, the coefficient vector \mathbf{p}_2 contains n unknown variables.

Next, we shall analyze the identifiability of $p_2(q)$ in the errors-in-variables model (10). The concept of (dual) minimal basis of a polynomial matrix [6] will used in the following lemma.

Lemma 3 Consider the two-channel system model in (3) without measurement noise. Suppose that the following assumptions hold:

(1) Assumptions A1-A3 and A5 hold;

(2) There exists an integer index $i \in \{1, 2, \cdots, p\}$ such that the degrees of the minimal polynomial basis of $\begin{bmatrix} G_1(q) \\ G_{2,i}(q) \end{bmatrix}, \text{ with } G_{2,i}(q) \text{ being the } i\text{-th row vector of }$ $G_2(q)$, are summed up to 2n, and the greatest degree

of the dual minimal basis of
$$\begin{bmatrix} G_1(q) \\ G_{2,i}(q) \end{bmatrix}$$
 is smaller

than or equal to n.

Let $S_i \in \mathbb{R}^{(n+1) \times (n+1)p}$ be a selection matrix defined as

$$S_i = I_{(n+1)\times(n+1)} \otimes \mathbf{e}_i,$$

where \mathbf{e}_i is the *i*-th row of a $p \times p$ identity matrix. Then we have that

$$\operatorname{rank} \begin{bmatrix} Y_{\tau+1,3n+1,N}^{1} \\ S_{i}Y_{\tau+1,n+1,N}^{2} \end{bmatrix} = \operatorname{rank} [Y_{\tau+1,3n+1,N}^{1}] + n.$$

Proof of this lemma is given in Appendix B.

Remark 1 The result of Lemma 3 indicates that there exist n linearly independent equations for estimating can be derived from (11) that

$$\left(\mathbf{p}_{2}^{T}\otimes I\right)\left(Y_{\tau+1,n+1,N}^{2}/Y_{\tau+1,3n+1,N}^{1}\right)=0$$

It then follows that

$$\mathbf{p}_{2}^{T} S_{i} \left(Y_{\tau+1,n+1,N}^{2} / Y_{\tau+1,3n+1,N}^{1} \right) = 0 \text{ for } i = 1, \cdots, p.$$

Based on the result of Lemma 3, there exists an integer $i \in$ $\{1, \dots, p\}$ such that the matrix $S_i(Y_{\tau+1, n+1, N}^2/Y_{\tau+1, 3n+1, N}^1)$ has rank n. Since \mathbf{p}_2 contains only n variables, it can be uniquely determined from (11) without the noise effect. However, in the presence of measurement noise, by properly choosing the value of τ , the instrumental vari-

 $able \begin{bmatrix} Y_{1,\tau,N}^1 \\ Y_{1,\tau,N}^2 \end{bmatrix} in (13) can be of high rank such that it$

does not destroy the rank properties of $\begin{bmatrix} Y_{\tau+1,3n+1,N}^{1} \\ S_{i}Y_{\tau+1,n+1,N}^{2} \end{bmatrix}$

shown in Lemma 3.

Remark 2 In the proof of Lemma 1, we can find that the polynomial matrix, which consists of the first p + 1rows of the coprime part of $\begin{bmatrix} G_1(q) \\ G_2(q) \end{bmatrix}$ in (A.3) in Ap-

pendix A, is likely to be irreducible with the degrees of its minimal polynomial basis being summed up to 2n. In addition, according to the properties of the dual minimal basis of a polynomial matrix that are described [6, 12],

the dimension of the dual minimal basis of
$$\begin{bmatrix} G_1(q) \\ G_{2,i}(q) \end{bmatrix}$$
 is

(p+1-m), and the associated basis degrees are summed up to 2n. As a result, the condition in Lemma 3 that the greatest degree of the dual minimal basis is smaller than or equal to *n* can easily be satisfied in practical scenarios.

As shown above, in order to identify the first characteristic polynomial $p_1(q)$ of the two channel systems, the second channel system $H_2(q)$ should not possess any zeros, and vice versa. When the concerned two channel systems have square transfer matrices, they are very likely to have transmission zeros, so their corresponding characteristic polynomials cannot be identified using the proposed method above. To cope with this problem, we adopt one more channel and combine it with the original two channel systems for identifying characteristic polynomials. In order to identify the characteristic polynomial of the first channel, the three-channel system is rewritten as

$$y_{1}(k) = H_{1}(q)s(k) + w_{1}(k)$$

$$\underbrace{\left[\begin{array}{c}y_{2}(k)\\y_{3}(k)\end{array}\right]}_{\bar{y}_{2}(k)} = \underbrace{\left[\begin{array}{c}H_{2}(q)\\H_{3}(q)\end{array}\right]}_{\bar{H}_{2}(q)}s(k) + \underbrace{\left[\begin{array}{c}w_{2}(k)\\w_{3}(k)\end{array}\right]}_{\bar{w}_{2}(k)}.$$
(16)

According to the above discussion, if the tall transfer matrix $\overline{H}_2(q)$ in the above system does not have any zeros, then the characteristic polynomial of the first channel can be identified. Similarly, the other characteristic polynomials can be estimated using the same approach.

After obtaining all the characteristic polynomials $p_i(q)$, we shall investigate the identification of the numerator polynomial matrices $Q_i(q)$ in next section.

5 Blind identification of numerator polynomial matrices

In this section, two methods for identifying the numerator polynomial matrices $\{Q_i(q)\}_{i=1}^2$ will be developed. The first method requires the associated transfer matrices $\{H_i(q)\}_{i=1}^2$ to be square and stably invertible. The second one relaxes this requirement, but requires all the measurement noises to satisfy Assumption A4 and the transfer matrices $\{H_i(q)\}_{i=1}^2$ having no transmission zeros.

5.1 Blind identification of square and stably invertible transfer matrices

For two scalar FIR systems with a common source signal, the associated cross-relation equation can be easily constructed [22]. However, for the two channel multivariable systems, due to the fact that the product of two polynomial matrices is not commutable, the so called crossrelation equation cannot be directly derived. In this section, we shall develop a new cross-relation identification method for the autoregressive MIMO systems.

Denote the state-space representation of the *i*-th channel model [30]:

$$H_i(q) := \left\lfloor \frac{A_i \left| B_i \right|}{C_i \left| D_i \right|} \right\rfloor.$$
(17)

The corresponding transfer matrix is $H_i(q) = C_i(qI - A_i)^{-1}B_i + D_i$. By Assumption A3, D_i is a square and regular matrix. Then, the inverse of $H_i(q)$ can be expressed as:

$$\tilde{H}_i(q) := \left[\frac{\tilde{A}_i \left| \tilde{B}_i \right|}{\tilde{C}_i \left| \tilde{D}_i \right|} \right] = \left[\frac{A_i - B_i D_i^{-1} C_i \left| -B_i D_i^{-1} \right|}{D_i^{-1} C_i \left| D_i^{-1} \right|} \right].$$
(18)

It follows that

$$H_i(q)\tilde{H}_i(q) = \tilde{H}_i(q)H_i(q) = I.$$

To ensure the stability of $\tilde{H}_i(q)$, we need the following assumption:

A6. $H_i(q)$ is stably invertible for i = 1, 2, namely $A_i - B_i D_i^{-1} C_i$ is a stable matrix.

Given the inverse transfer matrix $\tilde{H}_1(q)$, it can be derived from the first channel model that $s(k) = \tilde{H}_1(q) (y_1(k) - w_1(k))$. Substituting it into the second channel model yields that

$$y_2(k) = H_2(q)\tilde{H}_1(q)\left(y_1(k) - w_1(k)\right) + w_2(k).$$
(19)

The above system can be regarded as a multivariable errors-in-variables system with a noisy input and a noisy output. Let $H_{21}(q) = H_2(q)\tilde{H}_1(q)$ and

$$H_{21}(q) := \left[\frac{A_{21} | B_{21}}{C_{21} | D_{21}} \right] = \left[\begin{array}{c|c} A_2 & B_2 \tilde{C}_1 & B_2 \tilde{D}_1 \\ 0 & \tilde{A}_1 & \tilde{B}_1 \\ \hline C_2 & D_2 \tilde{C}_1 & D_2 \tilde{D}_1 \end{array} \right]. \quad (20)$$

The state-space representation of (19) can be defined as

$$x_{21}(k+1) = A_{21}x_{21}(k) + B_{21}(y_1(k) - w_1(k))$$

$$y_2(k) = C_{21}x_{21}(k) + D_{21}(y_1(k) - w_1(k)) + w_2(k),$$
(21)

where $A_{21} \in \mathbb{R}^{2n \times 2n}$, $B_{21} \in \mathbb{R}^{2n \times p}$, $C_{21} \in \mathbb{R}^{p \times 2n}$, $D_{21} \in \mathbb{R}^{p \times p}$. The associated data equation for the above system model is written as

$$Y_{1,r,N}^2 = \mathcal{O}_r X_{1,N} + \mathcal{T}_r Y_{1,r,N}^1 - \mathcal{T}_r W_{1,r,N}^1 + W_{1,r,N}^2, \quad (22)$$

where

$$X_{1,N} = \begin{bmatrix} x_{21}(1) \ x_{21}(2) \ \cdots \ x_{21}(N) \end{bmatrix} \in \mathbb{R}^{n \times N},$$
$$\mathcal{O}_r = \begin{bmatrix} C_{21} \\ C_{21}A_{21} \\ \vdots \\ C_{21}A_{21}^{r-1} \end{bmatrix},$$

and

$$\mathcal{T}_{r} = \begin{bmatrix} D_{21} & & \\ C_{21}B_{21} & D_{21} & \\ \vdots & \ddots & \ddots & \\ C_{21}A_{21}^{r-2}B_{21} & \cdots & C_{21}B_{21} & D_{21} \end{bmatrix}$$

Remark 3 By Corollary 1, in the absence of measurement noise, $Y_{1,r,N}^1$ in (22) has full row rank when the transfer matrices $\{H_i(q)\}_{i=1}^2$ are square, while it is rank deficient under tall transfer matrices. In other words, the input signal $y_1(k)$ in (21) lacks persistent excitation when $\{H_i(q)\}_{i=1}^2$ are tall transfer matrices. This is the reason why the presented identification method in this subsection cannot be applied to the multiple channel systems with tall transfer matrices.

Next, we shall apply the classical instrumental-variable technique to deal with the identification of the errors-invariables system in (21). Equation (22) can be extended to the following form:

$$\begin{bmatrix} Y_{1,r,N}^2 \\ Y_{r+1,r,N}^2 \end{bmatrix} = \begin{bmatrix} \mathcal{O}_r X_{1,N} \\ \mathcal{O}_r X_{r+1,N} \end{bmatrix} + \begin{bmatrix} \mathcal{T}_r \left(Y_{1,r,N}^1 - W_{1,r,N}^1 \right) \\ \mathcal{T}_r \left(Y_{r+1,r,N}^1 - W_{r+1,r,N}^1 \right) \end{bmatrix} + \begin{bmatrix} W_{1,r,N}^2 \\ W_{r+1,r,N}^2 \end{bmatrix}$$

Post-multiplying the second equation above by $\left[Y_{1,r,N}^{1,T} ~ Y_{1,r,N}^{2,T}\right]$ yields that

$$\frac{1}{N}Y_{r+1,r,N}^{2}\left[Y_{1,r,N}^{1,T}Y_{1,r,N}^{2,T}\right] = \frac{1}{N}\mathcal{O}_{r}X_{r+1,N}\left[Y_{1,r,N}^{1,T}Y_{1,r,N}^{2,T}\right]
+ \frac{1}{N}\mathcal{T}_{r}Y_{r+1,r,N}^{1}\left[Y_{1,r,N}^{1,T}Y_{1,r,N}^{2,T}\right]
- \frac{1}{N}\mathcal{T}_{r}W_{r+1,r,N}^{1}\left[Y_{1,r,N}^{1,T}Y_{1,r,N}^{2,T}\right]
+ \frac{1}{N}W_{r+1,r,N}^{2}\left[Y_{1,r,N}^{1,T}Y_{1,r,N}^{2,T}\right].$$
(23)

For any $\tau > 0$, $w_1(k+\tau)$ and $w_2(k+\tau)$ are independent of $y_2(k)$ and $y_1(k)$. Thus, the last two terms in the above equation approach zero as $N \to \infty$. Let the following QR factorization be given:

$$\begin{bmatrix} Y_{r+1,r,N}^{1} Y_{1,r,N}^{1,T} & Y_{r+1,r,N}^{1} Y_{1,r,N}^{2,T} \\ Y_{r+1,r,N}^{2} Y_{1,r,N}^{1,T} & Y_{r+1,r,N}^{2} Y_{1,r,N}^{2,T} \end{bmatrix} = \begin{bmatrix} L_{11,N} & 0 \\ L_{21,N} & L_{22,N} \end{bmatrix} \begin{bmatrix} V_{1,N} \\ V_{2,N} \end{bmatrix}$$
(24)

It follows that

$$\lim_{N \to \infty} \frac{1}{\sqrt{N}} L_{22,N} = \lim_{N \to \infty} \frac{1}{\sqrt{N}} \mathcal{O}_r X_{r+1,N} \left[Y_{1,r,N}^{1,T} \; Y_{1,r,N}^{2,T} \right] V_{2,N}^T$$
(25)

The following result can be derived subsequently.

Theorem 2 Assume that Assumptions A1-A3 and A6 hold. In view of the QR factorization in (24), if the matrix $\lim_{N\to\infty} \frac{1}{\sqrt{N}} X_{r+1,N} \left[Y_{1,r,N}^{1,T} Y_{1,r,N}^{2,T} \right] V_{2,N}^T$ has full row rank, then

$$range\left(\lim_{N\to\infty}\frac{1}{\sqrt{N}}L_{22,N}\right) = range\left(\mathcal{O}_r\right).$$
(26)

Remark 4 The regularity of the matrix

$$\lim_{N \to \infty} \frac{1}{\sqrt{N}} X_{r+1,N} \left[Y_{1,r,N}^{1,T} \; Y_{1,r,N}^{2,T} \right] V_{2,N}^T$$

was discussed in [5, 21], which shows that the regularity condition is easy to be satisfied when system model in (21) is minimal and the corresponding system input is persistently exciting. By Lemma 1 and Corollary 1, it can be established that $\operatorname{rank}(L_{22,N}) = 2n$ under square transfer matrices, while $\operatorname{rank}(L_{22,N}) = n$ under tall transfer matrices. In equation (26), \mathcal{O}_r is supposed to have rank 2n. Therefore, the range of \mathcal{O}_r can be determined under square transfer matrices rather than tall transfer matrices.

From Theorem 2, we can see that the column space of \mathcal{O}_r can be numerically computed, so the matrices A_{21} and C_{21} can be estimated using the classic subspace identification method [21]. Next, we shall estimate the matrices B_{21} and D_{21} based on the system model (21) with available A_{21} and C_{21} . In view of the data equation in (22), the following equation can be derived:

$$y_{2}(k+l) = A_{21}^{l} x_{21}(k) + D_{21} \left(y_{1}(k+l) - w_{1}(k+l) \right) + \sum_{i=1}^{l} C_{21} A_{21}^{i-1} B_{21} \left(y_{1}(k+l-i) - w_{1}(k+l-i) \right) + w_{2}(k+l).$$
(27)

By Assumptions A3 and A6, the matrix A_{21} is stable; therefore, the first term $A_{21}^l x_{21}(k)$ is negligible if l is large enough. Then, equation (27) can be accurately approximated as

$$y_{2}(k+l) - w_{2}(k+l) \cong \Gamma_{l} \begin{bmatrix} y_{1}(k) - w_{1}(k) \\ \vdots \\ y_{1}(k+l) - w_{1}(k+l) \end{bmatrix},$$
(28)

where $\Gamma_l = \begin{bmatrix} C_{21}A_{21}^{l-1}B_{21} \cdots C_{21}B_{21} & D_{21} \end{bmatrix}$. The matrix form of the above equation is written as

$$Y_{l+1,1,N}^2 - W_{l+1,1,N}^2 \cong \Gamma_l \left(Y_{1,l+1,N}^1 - W_{1,l+1,N}^1 \right).$$
(29)

Applying the classic instrumental-variable technique yields that

$$\underbrace{\lim_{N \to \infty} \frac{1}{N} Y_{2l+2,1,N}^2 Y_{1,l+1,N}^{1,T}}_{R_{Y_2 Y_1}} \cong \Gamma_l \underbrace{\lim_{N \to \infty} \frac{1}{N} Y_{l+2,l+1,N}^1 Y_{1,l+1,N}^{1,T}}_{R_{Y_1 Y_1}}}_{(30)}$$

By Corollary 1, without noise effect, $Y_{l+2,l+1,N}^1$ and $Y_{1,l+1,N}^1$ are of full row rank under square transfer matrices; hence, $R_{Y_1Y_1}$ in the above equation is a regular matrix. As a result, Γ_l can be determined from (30). Partition the matrix $R_{Y_1Y_1}$ into block rows as

$$R_{Y_1Y_1} = \begin{bmatrix} \bar{R}_1 \\ \vdots \\ \bar{R}_{l+1} \end{bmatrix}.$$

The vectorization form of equation (30) is written as

$$\operatorname{vec}\left(R_{Y_{2}Y_{1}}\right) = \left[\sum_{i=1}^{l} \bar{R}_{i}^{T} \otimes \left(C_{21}A_{21}^{l-i}\right) \bar{R}_{l+1}^{T} \otimes I\right] \\ \times \left[\operatorname{vec}\left(B_{21}\right) \\ \operatorname{vec}\left(D_{21}\right)\right].$$

$$(31)$$

Then, B_{21} and D_{21} can be estimated accordingly by solving the above equation.

Using the above developed algorithm, the system matrices $\{A_{21}, B_{21}, C_{21}, D_{21}\}$ corresponding to the transfer matrix $H_{21}(q) = H_2(q)\tilde{H}_1(q)$ can be estimated accordingly. Similarly, the system matrices $\{A_{12}, B_{12}, C_{12}, D_{12}\}$ corresponding to the transfer matrix $G_{12}(q) = H_1(q)\tilde{H}_2(q)$ can be estimated as well. Next, we will try to recover the transfer matrices $H_1(q)$ and $H_2(q)$ from the estimated $H_{12}(q)$ and $H_{21}(q)$.

According to the definitions of $H_{12}(q)$ and $H_{21}(q)$, the following relations can be derived:

$$\begin{bmatrix} I & -H_{12}(q) \\ -H_{21}(q) & I \end{bmatrix} \begin{bmatrix} H_1(q) \\ H_2(q) \end{bmatrix} = 0.$$
(32)

Pre-multiplying the left-hand side of (32) by the matrix $\begin{bmatrix} I & 0 \end{bmatrix}$

$$\begin{bmatrix} I & 0 \\ H_{21}(q) & I \end{bmatrix}$$
 yields that
$$\begin{bmatrix} I & 0 \\ H_{21}(q) & I \end{bmatrix} \begin{bmatrix} I & -H_{12}(q) \\ -H_{21}(q) & I \end{bmatrix} \begin{bmatrix} H_{1}(q) \\ H_{2}(q) \end{bmatrix}$$
$$= \begin{bmatrix} I & -H_{12}(q) \\ 0 & I - H_{21}(q)H_{12}(q) \end{bmatrix} \begin{bmatrix} H_{1}(q) \\ H_{2}(q) \end{bmatrix} = 0.$$
(33)

When the transfer matrix $H_i(q)$ is square, we have that

$$H_{21}(q)H_{12}(q) = H_2(q)\tilde{H}_1(q)H_1(q)\tilde{H}_2(q) = I.$$

Therefore, the second equation of (33) is redundant. It indicates that it is unnecessary to estimate $H_{12}(q)$. Then, equation (32) can be simplified into

$$\begin{bmatrix} -H_{21}(q) \ I \end{bmatrix} \begin{bmatrix} H_1(q) \\ H_2(q) \end{bmatrix} = 0.$$
(34)

Substituting $H_i(q) = \frac{Q_i(q)}{p_i(q)}$ into (34) yields that

$$\begin{bmatrix} -H_{21}(q) \ I \end{bmatrix} \begin{bmatrix} Q_1(q)p_2(q) \\ Q_2(q)p_1(q) \end{bmatrix} = 0.$$
(35)

By Theorem 1, the augmented polynomial matrix $\begin{bmatrix} Q_1(q)p_2(q) \\ Q_2(q)p_1(q) \end{bmatrix}$ in the above equation is not right coprime; hence, it is not blindly identifiable.

However, once $\{p_i(q)\}_{i=1}^2$ have been estimated using the method in Section 4, equation (35) can be recasted as

$$\left[-H_{ji}(q)p_j(q) \ p_i(q)I\right] \left[\begin{array}{c} Q_i(q)\\ Q_j(q) \end{array}\right] = 0, \qquad (36)$$

where $Q_i(q)$ and $Q_j(q)$ are unknown polynomial matrices which are to be estimated. In the above equation, in order to determine $\begin{bmatrix} Q_i(q) \\ Q_j(q) \end{bmatrix}$ up to a matrix ambiguity, it requires $\begin{bmatrix} Q_i(q) \\ Q_j(q) \end{bmatrix}$ to be right coprime and column re-

duced and all its column degrees should be identical [7, Chapter 3]. By Assumption A3, i.e. D_i and D_j have full column rank, and in view of the expression of $Q_i(q)$ in $\begin{bmatrix} Q_i(q) \end{bmatrix}$

(4), we can obtain that $\begin{bmatrix} Q_i(q) \\ Q_j(q) \end{bmatrix}$ is column reduced. In addition, by the assumption that the set consisting of all the zeros and poles of $H_i(q)$ does not intersect with

that of
$$H_j(q)$$
, it can be verified that $\begin{bmatrix} Q_i(q) \\ Q_j(q) \end{bmatrix}$ is right

coprime. Therefore, if $\begin{bmatrix} Q_i(q) \\ Q_j(q) \end{bmatrix}$ has identical column degrees, it can be blindly identified from equation (36).

The matrix form of (36) can be written as

$$\left[-\mathcal{T}_{2n+1}^{ji}\mathcal{P}_{n+1}^{j} \mathcal{P}_{n+1}^{i}\right] \begin{bmatrix} \bar{Q}^{i} \\ \bar{Q}^{j} \end{bmatrix} = 0, \qquad (37)$$

where

$$\mathcal{T}_{2n+1}^{ji} = \begin{bmatrix} D_{ji} & & \\ C_{ji}B_{ji} & D_{ji} & \\ \vdots & \ddots & \ddots & \\ C_{ji}A_{ji}^{2n-1}B_{ji} & \cdots & C_{ji}B_{ji} & D_{ji} \end{bmatrix},$$

$$\mathcal{P}_{n+1}^{i} = \underbrace{ \begin{bmatrix} I \\ p_{1}^{i}I & \ddots \\ \vdots & \ddots & I \\ p_{n}^{i}I & p_{1}^{i}I \\ & \ddots & \vdots \\ & & p_{n}^{i}I \end{bmatrix}}_{\mathbf{n}+1 \text{ block columns}}$$

with $\{p_j^i\}_{j=1}^n$ being the coefficients of $p_i(q)$, and $\bar{Q}^i = \begin{bmatrix} & & \\ & & \\ & & \\ & & \end{bmatrix}$

 $\left[\begin{array}{c}Q_0^i\\\vdots\\Q_n^i\end{array}\right]$ with $\{Q_j^i\}_{j=0}^n$ being the matrix coefficients of

 $Q_i(q)$. Then, a nontrivial solution of $\begin{vmatrix} \bar{Q}^i \\ \bar{Q}^j \end{vmatrix}$ can be obtained by taking the singular value decomposition of

 $\left[-\mathcal{T}_{2n+1}^{ji}\mathcal{P}_{2n+1}^{j}\mathcal{P}_{2n+1}^{i}\right].$

For ease of reference, the blind identification of three channel systems with square and stably invertible transfer matrices is summarized in Algorithm 1. The objective of Algorithm 1 is to estimate the system matrices $\{A_i, B_i, C_i, D_i\}_{i=1}^3$ using only the system outputs $\{y_i(k)\}_{i=1}^3$. The first four steps are carried out for estimating the transfer functions $\{H_i(q) = \frac{Q_i(q)}{p_i(q)}\}_{i=1}^3$: the first two steps are devoted to estimating the characteristic polynomials $\{p_i(q)\}_{i=1}^3$ while the third and fourth steps are designed for estimating the numerator polynomial matrices $\{Q_i(q)\}_{i=1}^3$. In the third step, the hybrid transfer function $H_{i,j}(q)$ is estimated through identifying its corresponding system matrices of the state-space system model in (21). To identify the system matrices in (21), we use the subspace identification method described in equations (22)-(31). In the last step, the system matrices $\{A_i, B_i, C_i, D_i\}_{i=1}^3$ are estimated using the classic deterministic realization method "Ho-Kalman's method" described in [13, 21]:

(1) Expand the transfer function of the i-th channel system as

$$\frac{Q_i(q)}{p_i(q)} = M_0^i + M_1^i q^{-1} + M_2^i q^{-2} + \cdots;$$

(2) Form the block Hankel matrix

$$\mathbf{M} = \begin{bmatrix} M_1^i & M_2^i & M_3^i & \cdots \\ M_2^i & M_3^i & M_4^i & \cdots \\ M_3^i & M_4^i & M_5^i & \cdots \\ \vdots & \vdots & \vdots & \end{bmatrix};$$

- (3) Compute the extended observability and controllability matrices by taking the singular value decomposition of the above block Hankel matrix;
- (4) Estimate the system matrices of the *i*-th channel system by exploiting the shifting structures of the extended observability/controllability matrices.

Algorithm 1 Blind identification of three channel systems with square transfer matrices

- 1) Recast the three channel systems into the form of (16).
- 2) Estimate characteristic polynomials $\{p_i(q)\}_{i=1}^3$ using equation (15) derived in Section 4.
- 3) Identify the hybrid transfer matrices $H_{ij}(q)$ of the system in (21) for $i \neq j \in \{1, 2, 3\}$.
- 4) Form equation (37) and estimate matrix coefficients of $\{Q_i(q)\}_{i=1}^3$.
- 5) Estimate the system matrices $\{A_i, B_i, C_i, D_i\}_{i=1}^3$ using the standard Ho-Kalman method.

The implementation of Algorithm 1 requires at least three channel systems. The main reason is that, based on only two channel outputs, we are not able to estimate the denominator parts of their square transfer matrices. It is noteworthy that Algorithm 1 can be applied to the case that $w_i(k)$ is spatially correlated but temporally uncorrelated.

Blind identification of tall transfer matrices having 5.2no transmission zeros

Under tall transfer matrices, the characteristic polynomials can be identified by the method in Section 4. Herein, we only consider the estimation of the numerator polynomial matrices $\{Q_i(q)\}$. The presented algorithm in this subsection is called the generalized subspace identification method.

Analogous to (3), the two channel systems with measurement noise can be written as

$$\begin{bmatrix} y_1(k) \\ y_2(k) \end{bmatrix} = \underbrace{\begin{bmatrix} Q_1(q)p_2(q) \\ Q_2(q)p_1(q) \end{bmatrix}}_{G(q)} \underbrace{\frac{s(k)}{p_1(q)p_2(q)}}_{u(k)} + \begin{bmatrix} w_1(k) \\ w_2(k) \end{bmatrix}.$$
(38)

The matrix form of the above equation is written as

$$\underbrace{\begin{bmatrix} Y_{2n+1,r,N}^{1} \\ Y_{2n+1,r,N}^{2} \end{bmatrix}}_{Y_{2n+1,r,N}} = \underbrace{\begin{bmatrix} \mathcal{G}_{r}^{1} \\ \mathcal{G}_{r}^{2} \end{bmatrix}}_{\mathcal{G}_{r}} U_{1,r,N} + \underbrace{\begin{bmatrix} W_{2n+1,r,N}^{1} \\ W_{2n+1,r,N}^{2} \end{bmatrix}}_{W_{2n+1,r,N}}, \quad (39)$$

where \mathcal{G}_r^i for $i \in \{1, 2\}$ is defined in (7).

By Assumption A4, it can be derived that

$$\underbrace{\lim_{N \to \infty} \frac{Y_{2n+1,r,N}Y_{2n+1,r,N}^T}{N}}_{R_{YY}} = \mathcal{G}_r \underbrace{\lim_{N \to \infty} \frac{U_{1,r,N}U_{1,r,N}^T}{N}}_{R_{UU}} \mathcal{G}_r^T + \sigma^2 I.$$
(40)

By Assumption A1, it can be established that R_{UU} is a regular matrix. Furthermore, it can be derived that

range
$$(R_{YY} - \sigma^2 I) = \operatorname{range}(\mathcal{G}_r).$$

According to Lemma 1, the matrix \mathcal{G}_r is rank deficient, so is $R_{YY} - \sigma^2 I$. Let the eigenvalue decomposition of R_{YY} be given:

$$R_{YY} = \begin{bmatrix} U_s & U_n \end{bmatrix} \begin{bmatrix} \Sigma + \sigma^2 I \\ \sigma^2 I \end{bmatrix} \begin{bmatrix} U_s^T \\ U_n^T \end{bmatrix}, \quad (41)$$

where U_s and U_n denote the signal and noise subspace of R_{YY} , respectively. By Lemma 1, the matrix U_n consists of $n_l = 2rp - (rm + 2n)$ independent orthonormal column vectors. Note that n_l is always non-negative since $\mathcal{G}_r \in$ $\mathbb{R}^{2rp \times (2n+r)m}$ is a tall matrix. Let $U_n = [\phi_1 \cdots \phi_{n_l}]$ with $\phi_i \in \mathbb{R}^{2rp}$ the *i*-th column vector. Then it holds that

$$\phi_i^T \mathcal{G}_r = 0 \text{ for } i = 1, \cdots, n_l.$$
(42)

Partition ϕ_i as $\phi_i^T = \left[\phi_{i,1} \cdots \phi_{i,2r} \right]$ with $\phi_{i,j} \in \mathbb{R}^{1 \times p}$ for $j = 1, \dots, 2r$. Since \mathcal{G}_r is a stacked block Toeplitz matrix, the above equation is equivalent to the following polynomial equation:

$$\left[\Phi_{i,1}(q) \ \Phi_{i,2}(q) \right] \begin{bmatrix} G_1(q) \\ G_2(q) \end{bmatrix} = 0, \tag{43}$$

where $\Phi_{i,1}(q) = \phi_{i,1} + \phi_{i,2}q + \dots + \phi_{i,r}q^{r-1}$, $\Phi_{i,2}(q) = \phi_{i,r+1} + \phi_{i,r+2}q + \dots + \phi_{i,2r}q^{r-1}$, and $G_1(q)$ and $G_2(q)$ are defined in (3). Stacking all equations of (43) yields that

$$\left[\Phi_1(q) \ \Phi_2(q) \right] \left[\begin{array}{c} G_1(q) \\ G_2(q) \end{array} \right] = 0, \tag{44}$$

where $\Phi_i(q) = \left[\Phi_{i,1}^T(q) \cdots \Phi_{i,n_i}^T(q)\right]^T$ for i = 1, 2.

When $\{p_i(q)\}_{i=1}^2$ are available, substituting G(q) shown in (38) into equation (44) yields that

$$\left[\Phi_1(q)p_2(q) \ \Phi_2(q)p_1(q) \right] \left[\begin{array}{c} Q_1(q) \\ Q_2(q) \end{array} \right] = 0.$$
 (45)

Analogous to equation (36), $\begin{bmatrix} Q_1(q) \\ Q_2(q) \end{bmatrix}$ in the above e-

quation can be identified up to a matrix ambiguity if the

following assumptions hold:

- (1) Assumption A3 holds;
- (2) The set consisting of all the zeros and poles of $H_1(q)$ does not intersect with that of $H_2(q)$;
- $Q_1(q)$ has identical column degrees. (3)

The matrix form of (45) can be written as

$$\left[\bar{\Phi}_{2n+1}^{1}\mathcal{P}_{n+1}^{2}\;\bar{\Phi}_{2n+1}^{2}\mathcal{P}_{n+1}^{1}\right]\left[\bar{Q}^{1}\\\bar{Q}^{2}\right]=0,\qquad(46)$$

where

$$\bar{\Phi}_{2n+1}^{i} = \underbrace{ \begin{bmatrix} \Phi_{1}^{i} & & \\ & \Phi_{2}^{i} & \ddots & \\ & \vdots & \ddots & \Phi_{1}^{i} \\ & \Phi_{r}^{i} & & \Phi_{2}^{i} \\ & & \ddots & \vdots \\ & & & \Phi_{r}^{i} \end{bmatrix}}_{2n+1 \text{ block columns}}$$

with $\{\Phi_i^i\}_{i=1}^r$ being the matrix coefficients of $\Phi_i(q)$, and \mathcal{P}_{n+1}^i and \bar{Q}^i are the same as in (37). From (46), we can numerically obtain a nontrivial solution of

 $\begin{vmatrix} \bar{Q}^1 \\ \bar{Q}^2 \end{vmatrix}$ by taking the singular value decomposition of $\left[\bar{\Phi}_{2n+1}^1\mathcal{P}_{n+1}^2\;\bar{\Phi}_{2n+1}^2\mathcal{P}_{n+1}^1\right].$

For ease of reference, the blind identification of two channel systems with tall transfer matrices is summarized in Algorithm 2. We estimate the associated transfer matrices $\{H_i(q)\}_{i=1}^2$, followed by estimating the system matrices $\{A_i, B_i, C_i, D_i\}_{i=1}^2$. The first step aims to estimate the denominator parts of the associated transfer matrices, while the second and third steps are devoted to estimating the numerator parts. The last step refers to the realization of the state-space system models from their transfer matrices, which is accomplished using the "Ho-Kalman's method" described in [13, 21].

Comparing Algorithm 1 with Algorithm 2, we can find that equations (43) and (35) have similar forms, and equations (45) and (36) have similar forms as well. It is remarked that Algorithm 2 is developed based on Assumption A4, i.e. the covariance matrix of $w_i(k)$ is a scaled identity matrix. Under Assumption A4, steps 2-3 in Algorithm 2 can also be applied to identify two square transfer matrices.

Algorithm 2 Blind identification of two channel systems with tall transfer matrices

- 1) Estimate characteristic polynomials $\{p_i(q)\}_{i=1}^2$ using equation (15) derived in Section 4.
- Derive equation (43) using the method shown in equations (39)-(42).
- 3) Form equation (46) and estimate coefficient matrices of $\{Q_i(q)\}_{i=1}^2$.
- 4) Estimate the system matrices $\{A_i, B_i, C_i, D_i\}_{i=1}^2$ using the standard Ho-Kalman method.

6 Numerical simulations

In this section, two numerical simulation examples are carried out to validate the proposed blind identification algorithms for multiple channel systems sharing a common source signal.

The proposed algorithms aim to identify the system matrices of the concerned state-space models up to a matrix ambiguity. Instead of directly measuring the estimation error of the system matrices, we assess the estimation performance of the associated transfer matrices. Denote by $\{\hat{A}_i, \hat{B}_i, \hat{C}_i, \hat{D}_i\}$ the estimated coefficient matrices of the *i*-th channel and $\hat{H}_i(q) = \frac{\hat{Q}_i(q)}{\hat{p}_i(q)} = \hat{C}_i(qI - \hat{A}_i)^{-1}\hat{B}_i + \hat{D}_i$ the corresponding transfer matrix. Here, we adopt the following normalized mean-square error to assess the identification performance of the numerator parts $\{Q_i(q)\}_{i=1}^L$:

$$\mathrm{nMSE}_{N} = \frac{1}{K} \sum_{j=1}^{K} \frac{\min_{\Gamma} \|\bar{Q} - \hat{Q}^{j}\Gamma\|_{F}^{2}}{\|\bar{Q}\|_{F}^{2}}, \qquad (47)$$

where Γ denotes the matrix ambiguity, \hat{Q} stands for a block vector stacked by the matrix coefficients of $\{Q_i(q)\}_{i=1}^L, \hat{Q}^j$ represents the estimate of \bar{Q} in the *j*-th experimental trial, and K is the total number of Monte-Carlo trials. Similarly, the identification performance of characteristic polynomials is evaluated by

$$\mathrm{nMSE}_{D} = \frac{1}{K} \sum_{j=1}^{K} \frac{\|\bar{\mathbf{p}} - \hat{\mathbf{p}}^{j}\|_{2}^{2}}{\|\bar{\mathbf{p}}\|_{2}^{2}},$$
(48)

where $\bar{\mathbf{p}}$ denotes a vector stacked by the coefficients of all the characteristic polynomials and $\hat{\mathbf{p}}^{j}$ is the estimate in the *j*-th experimental trial. In the simulation, the common system input is generated as a white-noise signal or a sum-of-sine signal. To show the identification performance against noise effect, the signal-to-noise ratio (SNR) is defined as

SNR = 10 log
$$\left(\frac{\sum_{i=1,k=1}^{L,N} \|y_i(k) - w_i(k)\|_2^2}{\sum_{i=1,k=1}^{L,N} \|w_i(k)\|_2^2}\right)$$
. (49)

Example 1 Two channel systems with tall transfer matrices are considered. Their system matrices are shown as follows:

$$A_{1} = \begin{bmatrix} -0.6537 \ 0.1005 \\ 1.0000 \ 0 \end{bmatrix}, B_{1} = \begin{bmatrix} 1.4525 \ 0.6578 \\ 0.6726 \ 0.2015 \end{bmatrix},$$

$$C_{1} = \begin{bmatrix} -0.0082 \ 0.0885 \\ -0.9403 \ -1.0258 \\ 0.1616 \ -2.0666 \end{bmatrix}, D_{1} = \begin{bmatrix} -0.0810 \ -0.3231 \\ -0.1936 \ 1.7654 \\ -1.0544 \ 0.3209 \end{bmatrix},$$

$$A_{2} = \begin{bmatrix} -1.0060 \ -0.2162 \\ 1.0000 \ 0 \end{bmatrix}, B_{2} = \begin{bmatrix} -0.1088 \ -0.4299 \\ -1.0141 \ -0.9198 \end{bmatrix},$$

$$C_{2} = \begin{bmatrix} -0.2591 \ 0.7364 \\ -1.7646 \ 0.0137 \\ -0.3099 \ 0.6287 \end{bmatrix}, D_{2} = \begin{bmatrix} -1.2215 \ -0.3806 \\ -0.5776 \ 2.0738 \\ -2.9127 \ -1.2171 \end{bmatrix}.$$
(50)

It can be verified that the above two transfer matrices possess no transmission zeros and have no common poles.

Fig. 1 and Fig. 2 show the identification performance of both numerator matrices and characteristic polynomials. The nMSE curves in Fig. 1 are plotted with respect to SNR. The length of adopted output data is set to 8000 and the number of Monte-carlo trials is set to K = 50. We can see that the nMSE values for both the numerator matrices and characteristic polynomials decrease along with the SNR, indicating that the identification performance can be improved by increasing the SNR. The n-MSE values of the characteristic polynomials are slightly smaller than those of numerator matrices, because the identification of the numerator matrices relies on the identification results of the characteristic polynomials. In addition, the nMSE values corresponding to the whitenoise input are slightly smaller than those corresponding to the sum-of-sine input signal. This is because the frequency component of the white-noise input is much richer than the sum-of-sine input signal. Fig. 2 shows the identification performance against the number of observation samples, where the SNR is set to 20 dB. We can observe that the nMSE values decrease along with the number of observation samples.

Example 2 Three channel systems with square transfer matrices are considered. Their system matrices are

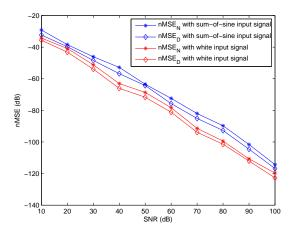


Fig. 1. Example 1: identification performance of Algorithm 2 against SNR. Blue curves correspond to the sum-of-sine input signal, while red ones correspond to the white noise input. Solid-star curves correspond to numerator matrices, while solid-diamond ones correspond to characteristic polynomials.

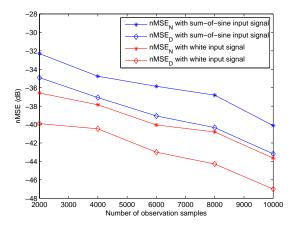


Fig. 2. Example 1: identification performance of Algorithm 2 against the number of observation samples. Blue curves correspond to the sum-of-sine input signal, while red ones correspond to the white noise input. Solid-star curves correspond to numerator matrices, while solid-diamond ones correspond to characteristic polynomials.

shown as follows:

$$A_{1} = \begin{bmatrix} 1.0328 & -0.2000 \\ 1.0000 & 0 \end{bmatrix}, B_{1} = \begin{bmatrix} 0.4692 & -0.4205 \\ 0.5282 & 0.1416 \end{bmatrix},$$
$$C_{1} = \begin{bmatrix} 0.2957 & -0.1632 \\ -0.6861 & 1.0004 \end{bmatrix}, D_{1} = \begin{bmatrix} -1.1490 & -0.5662 \\ -0.6648 & -1.6503 \end{bmatrix},$$

$A_2 = \begin{bmatrix} -1.2533 & -0.3927 \\ 1.0000 & 0 \end{bmatrix}, B_2 = \begin{bmatrix} 0.7369 & 0.2112 \\ 0.7080 & -0.3047 \end{bmatrix},$
$C_2 = \begin{bmatrix} 1.8618 & 0.2300 \\ 1.9953 & -0.0621 \end{bmatrix}, D_2 = \begin{bmatrix} -1.5296 & -2.9723 \\ -2.2695 & 0.8078 \end{bmatrix},$
$A_3 = \begin{bmatrix} 1.3981 & -0.4872 \\ 1.0000 & 0 \end{bmatrix}, B_3 = \begin{bmatrix} 1.4372 & -0.8803 \\ -0.5827 & 0.0493 \end{bmatrix},$
$C_3 = \begin{bmatrix} 0.3931 & -0.2496 \\ 0.4023 & -0.1164 \end{bmatrix}, D_3 = \begin{bmatrix} -1.5417 & -1.4544 \\ -0.3472 & -0.0452 \end{bmatrix}.$

In the above setting, the first two systems are stably invertible while the third one is not. It can be verified that the above three transfer matrices have no common zeros and poles.

In this example, the characteristic polynomial of each channel can be determined by carrying out steps 1-2 of Algorithm 1. Since the first two systems are stably invertible, their numerator polynomial matrices can then be identified by steps 3-4 of Algorithm 1 or steps 2-3 of Algorithm 2. Due to the fact that the third system is non-invertible, its numerator polynomial matrix $Q_3(q)$ cannot be identified by Algorithm 1. However, s-

ince $\begin{bmatrix} Q_2(q) \\ Q_3(q) \end{bmatrix}$ is right coprime, $Q_3(q)$ can then be iden-

tified by carrying out steps 2-3 of Algorithm 2.

Fig. 3 shows the identification performance of the first two systems using Algorithm 1, while Fig. 4 shows the identification performance of the last two systems using Algorithm 2. In Algorithm 1, the value of l in (27) is set to 100. Analogous to Example 1, the identification accuracy improves along with the SNR. In addition, the performance associated with a sum-of-sine signal input is slightly worse than that with a white-noise input.

Since the numerator polynomial matrices of the first two systems $\{Q_i(q)\}_{i=1}^2$ can be identified using either Algorithm 1 or Algorithm 2, the identification performances of these two algorithms are compared. From Fig. 5, we can find that the identification performance of Algorithm 1 is slightly worse than that of Algorithm 2, which might be caused by the approximation error introduced by neglecting the first term on the right-hand side of (27).

7 Conclusion

In this paper, we have presented a comprehensive study of the blind identification of multivariable systems in state-space form. Identification algorithms have been developed for systems with invertible or non-invertible, square or tall transfer matrices. The present work is challenging in the following aspects. Different from the blind

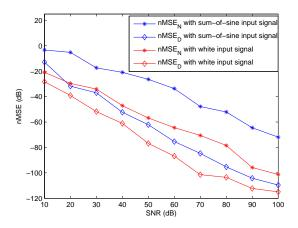


Fig. 3. Example 2: identification performance of the first two channels using Algorithm 1. Blue curves correspond to the sum-of-sine input signal, while red ones correspond to the white noise input. Solid-star curves correspond to numerator matrices, while solid-diamond ones correspond to characteristic polynomials.

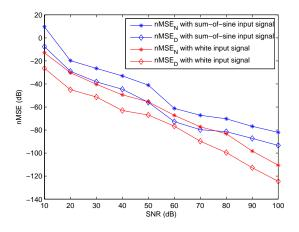


Fig. 4. Example 2: identification performance of the last two channels using Algorithm 2. Blue curves correspond to the sum-of-sine input signal, while red ones correspond to the white noise input. Solid-star curves correspond to numerator matrices, while solid-diamond ones correspond to characteristic polynomials.

system identification with scalar transfer functions, the product of two multivariate transfer matrices is noncommutable. Hence, the cross-relation equation between different channels cannot be derived immediately. Unlike the traditional blind identification of FIR systems, the rational transfer matrices of the concerned systems have coupled poles and zeros, which is difficult to deal with. For the proposed identification methods, their blind identifiability conditions have been investigated. In addition, two numerical simulation examples have been provided to validate the presented identification algorithms.

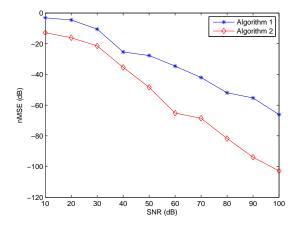


Fig. 5. Example 2: comparison of Algorithm 1 and Algorithm 2 on identifying the first two systems. The star-blue curve corresponds to the performance of Algorithm 1, while the diamond-red curve corresponds to the performance of Algorithm 2.

The derived identification results in this paper do not rely on any statistical properties of the input signal. In other words, any persistently exciting deterministic input sequence is acceptable. Due to the fact that both the input and plants are unavailable, the derived identification results possess a wide range of applications, such as the detection of a common fault sequence of multiple plants, the reconstruction of the object image from multiple sensed images, and so on.

A Proof of Lemma 1

According to the generalized resultant matrix properties in [14] and Lemma 1 in [7, Chapter 3.3.2], it can be established that rank(\mathcal{G}_r) = $rm + \bar{n}$, where \bar{n} denotes the *minimal order* (sum of the degrees of minimal polynomial basis) of G(q). Thus, to obtain the results in the lemma, it is sufficient to prove that $\bar{n} = 2n$.

In this proof, we shall use following facts [6, 12]:

- (1) The polynomial matrix G(q) in (3) is irreducible if rank [G(q)] = m for all $q \in \mathbb{C}$;
- (2) If G(q) is irreducible, then the minimal order of G(q) equals the maximum degree of all $m \times m$ minors of G(q).

By Assumptions A2 and A3, there exists an MFD of the *i*-th channel system $H_i(q) = N_i(q)R_i^{-1}(q)$ such that $\deg[\det(R_i(q))] = n, \begin{bmatrix} N_i(q) \\ R_i(q) \end{bmatrix}$ is irreducible and the maximum degree of the $m \times m$ minors of $N_i(q)$ is n.

Since $N_i(q)R_i^{-1}(q) = Q_i(q)(p_i(q)I)^{-1}$, the polynomial

matrix G(q) in (3) can be rewritten as

$$G(q) = \begin{bmatrix} G_1(q) \\ G_2(q) \end{bmatrix} = \begin{bmatrix} N_1(q)R_1^{-1}(q)p_1(q)p_2(q) \\ N_2(q)R_2^{-1}(q)p_1(q)p_2(q) \end{bmatrix}.$$
(A.1)

It has that

$$\begin{bmatrix} \det \left(R_1^{-1}(q) p_1(q) p_2(q) \right) \\ \det \left(R_2^{-1}(q) p_1(q) p_2(q) \right) \end{bmatrix} = \begin{bmatrix} p_2(q) \\ p_1(q) \end{bmatrix} p_1^{m-1}(q) p_2^{m-1}(q)$$

By the assumption that $H_1(q)$ and $H_2(q)$ have no common poles, i.e. $p_1(q)$ and $p_2(q)$ have no common zeros, there exist polynomial matrices $\tilde{R}_1(q)$, $\tilde{R}_2(q)$ and $\tilde{C}(q)$ such that

$$\begin{bmatrix} R_1^{-1}(q)p_1(q)p_2(q) \\ R_2^{-1}(q)p_1(q)p_2(q) \end{bmatrix} = \begin{bmatrix} \tilde{R}_2(q) \\ \tilde{R}_1(q) \end{bmatrix} \tilde{C}(q), \quad (A.2)$$

where $\det(\tilde{C}(q)) = p_1^{m-1}(q)p_2^{m-1}(q), \ \det(\tilde{R}_2(q)) =$ $p_2(q), \det(\tilde{R}_1(q)) = p_1(q)$. Then we have that

$$G(q) = \begin{bmatrix} G_1(q) \\ G_2(q) \end{bmatrix} = \begin{bmatrix} N_1(q)\tilde{R}_2(q) \\ N_2(q)\tilde{R}_1(q) \end{bmatrix} \tilde{C}(q).$$
(A.3)

Under the assumptions 2)-3) of the lemma, it can be ver-

ified that $\begin{bmatrix} N_1(q)\tilde{R}_2(q)\\ N_2(q)\tilde{R}_1(q) \end{bmatrix}$ has full column rank for any

 $q \in \mathbb{C}$, so it is the coprime part of G(q). In addition, by the properties of $N_i(q)$ shown above, we can obtain that the greatest degree of $m \times m$ minors of either $N_1(q)R_2(q)$ or $N_2(q)\tilde{R}_1(q)$ is 2n. By the assumption 4) of the lemma, it can be established that the greatest degree of all

 $m \times m$ minors of $\begin{bmatrix} N_1(q)\tilde{R}_2(q)\\ N_2(q)\tilde{R}_1(q) \end{bmatrix}$ is equal to that of ei-

ther $N_1(q)\tilde{R}_2(q)$ or $N_2(q)\tilde{R}_1(q)$. As a consequence, the minimum order of $\begin{bmatrix} G_1(q) \\ G_2(q) \end{bmatrix}$ is 2n. So far, it has been

proven that $\operatorname{rank}(\mathcal{G}_r) = rm + 2n$

The pseudo source signal u(k) in (3) is considered as an output of s(k) by linear filtering. By Assumption A1, i.e. s(k) is persistently exciting, it can be established that u(k) is persistently exciting as well [16]; hence, the matrix $U_{1,r,N}$ in (7) has full row rank. We can obtain from equation (7) that

$$\operatorname{rank}\left(Y_{2n+1,r,N}\right) = \operatorname{rank}\left(\mathcal{G}_r\right) = rm + 2n.$$

Therefore, the lemma is proven.

Proof to Lemma 3 В

As shown in the proof of Lemma 1, the pseudo input u(k) is persistently exciting. Without noise effect, the $\begin{bmatrix} V^1 \end{bmatrix}$ ٦

$$\begin{array}{c} \text{rank of} \begin{bmatrix} I_{\tau+1,3n+1,N} \\ S_i Y_{\tau+1,n+1,N}^2 \end{bmatrix} \text{ is therefore equal to that of} \end{array}$$

$$\mathcal{G}_{3n+1,n+1}^{1,2} = \left[\frac{\mathcal{G}_{3n+1}^1}{S_i \mathcal{G}_{n+1}^2 | 0} \right], \quad (B.1)$$

where \mathcal{G}_{3n+1}^1 and \mathcal{G}_{n+1}^2 are defined in (7). Note that the coefficient matrix $\mathcal{G}_{3n+1,n+1}^{1,2}$ is determined by the polynomial matrix $\begin{bmatrix} G_1(q) \\ G_{2,i}(q) \end{bmatrix}$ with $G_{2,i}(q)$ being the *i*-th row

By assumption 2) of this lemma, we can obtain that [14]:

$$\operatorname{rank} \begin{bmatrix} \mathcal{G}_{n+1}^1 \\ S_i \mathcal{G}_{n+1}^2 \end{bmatrix} = (n+1)m + 2n.$$

Furthermore, following the proof procedure in Section III of [14] or the rank analysis in [3, Chapter 7.8.2], we can obtain that

$$\operatorname{rank}\left(\mathcal{G}_{3n+1,n+1}^{1,2}\right) = \operatorname{rank}\left[\begin{array}{c}\mathcal{G}_{n+1}^{1}\\S_{i}\mathcal{G}_{n+1}^{2}\end{array}\right] + 2nm$$
$$= (3n+1)m + 2n.$$

It then follows that

r

ank
$$\begin{bmatrix} Y_{\tau+1,3n+1,N}^1\\ S_i Y_{\tau+1,n+1,N}^2 \end{bmatrix} = \operatorname{rank} \left(\mathcal{G}_{3n+1,n+1}^{1,2} \right)$$
$$= (3n+1)m + 2n.$$

By Corollary 1, we have that

$$\operatorname{rank}\left(Y_{\tau+1,3n+1,N}^{1}\right) = (3n+1)m + n.$$

As a consequence, we can obtain that

$$\operatorname{rank} \begin{bmatrix} Y_{\tau+1,3n+1,N}^{1} \\ S_{i}Y_{\tau+1,n+1,N}^{2} \end{bmatrix} = \operatorname{rank} \left(Y_{\tau+1,3n+1,N}^{1} \right) + n.$$

The lemma has been proven.

References

[1]K. Abed-Meraim, P. Loubaton, and E. Moulines. A subspace algorithm for certain blind identification problems. *IEEE Transactions on Information The*ory, 43(2):499–511, 1997.

- [2] EW Bai, QY Li, and S Dasgupta. Blind identifiability of IIR systems. Automatica, 38(1):181–184, 2002.
- [3] C.T. Chen. Linear System Theory and Design. Linear System Theory and Design. Oxford University Press, 1999.
- [4] Jianhua Chen, Riqiang Lin, Huina Wang, Jing Meng, Hairong Zheng, and Liang Song. Blinddeconvolution optical-resolution photoacoustic microscopy in vivo. *Opt. Express*, 21(6):7316–7327, Mar 2013.
- [5] CT Chou and M Verhaegen. Subspace algorithms for the identification of multivariable dynamic errors-in-variables models. *Automatica*, 33(10):1857–1869, Oct 1997.
- [6] G David Forney, Jr. Minimal bases of rational vector spaces, with applications to multivariable linear systems. SIAM Journal on Control, 13(3):493–520, 1975.
- [7] G.B. Giannakis, Y. Hua, P. Stoica, and L. Tong. Signal processing advances in wireless and mobile communications - Volume 1. Prentice Hall PTR, 2000.
- [8] G.B. Giannakis and E. Serpedin. Blind identification of arma channels with periodically modulated inputs. *Signal Processing, IEEE Transactions on*, 46(11):3099–3104, Nov 1998.
- [9] M. Gopal. Modern Control System Theory. Wiley, 1993.
- [10] A Gorokhov and P Loubaton. Subspace-based techniques for blind separation of convolutive mixtures with temporally correlated sources. *IEEE Transactions on Circuits and Systems I-Fundamental Theory and Applications*, 44(9):813–820, Sep 1997.
- [11] Yiteng (Arden) Huang, Jacob Benesty, and Jingdong Chen. Acoustic MIMO signal processing. Springer, 2006.
- [12] Thomas Kailath. *Linear Systems*. Englewood Cliffs, NJ: Prentice-Hall, 1980.
- [13] T. Katayama. Subspace Methods for System Identification. Communications and Control Engineering. Springer, 2006.
- [14] S. Kung, T. Kailath, and M. Morf. A generalized resultant matrix for polynomial matrices. In Proceedings of the IEEE Conference on Decision and Control, volume 15, pages 892–895, 1976.
- [15] Xiaohua Li. Blind channel estimation and equalization in wireless sensor networks based on correlations among sensors. *Signal Processing, IEEE Transactions on*, 53(4):1511–1519, 2005.
- [16] Lennart Ljung. System Identification: Theory for the user (Second Edition). Prentice Hall PTR, 1999.
- [17] E Moulines, P Duhamel, JF Cardoso, and S Mayrargue. Subspace Methods for the Blind Identification of Multichannel FIR Filters. *IEEE Transactions on Signal Processing*, 43(2):516–525, Feb 1995.
- [18] T. Routtenberg and J. Tabrikian. Blind mimo-

ar system identification and source separation with finite-alphabet. *Signal Processing, IEEE Transactions on*, 58(3):990–1000, March 2010.

- [19] L Tong and S Perreau. Multichannel blind identification: From subspace to maximum likelihood methods. *Proceedings of the IEEE*, 86(10):1951– 1968, Oct 1998.
- [20] Laurent Vanbeylen, Rik Pintelon, and Johan Schoukens. Blind maximum likelihood identification of Hammerstein systems. *Automatica*, 44(12):3139–3146, 2008.
- [21] Michel Verhaegen and Vincent Verdult. Filtering and System Identification: A Least Squares Approach. Cambridge University Press, 2007.
- [22] G Xu, H Liu, L Tong, and T Kailath. A least-squares approach to blind channel identification. *IEEE Transactions on Signal Processing*, 43(12):2982–2993, Dec 1995.
- [23] Chengpu Yu, Lihua Xie, and Yeng Chai Soh. Blind channel and source estimation in networked systems. Signal Processing, IEEE Transactions on, 62(17):4611–4626, Sept 2014.
- [24] Chengpu Yu, Lihua Xie, and Cishen Zhang. Deterministic blind identification of IIR systems with output-switching operations. *IEEE Transactions* on Signal Processing, 62(7):1740–1749, Apr 2014.
- [25] Chengpu Yu, Cishen Zhang, and Lihua Xie. A Blind Deconvolution Approach to Ultrasound Imaging. *IEEE Transactions on Ultrasonics Ferroelectrics* and Frequency Control, 59(2):271–280, 2012.
- [26] Chengpu Yu, Cishen Zhang, and Lihua Xie. Blind identification of multi-channel arma models based on second-order statistics. *IEEE Transactions on Signal Processing*, 60(8):4415–4420, 2012.
- [27] Chengpu Yu, Cishen Zhang, and Lihua Xie. Blind identification of non-minimum phase arma systems. *Automatica*, 49(6):1846 – 1854, 2013.
- [28] Chengpu Yu, Cishen Zhang, and Lihua Xie. Blind system identification using precise and quantized observations. *Automatica*, 49(9):2822 – 2830, 2013.
- [29] Liqing Zhang and Andrzej Cichocki. Blind deconvolution of dynamical systems: a state-space approach. *Journal of Signal Processing*, 4(2):111–130, 2000.
- [30] Kemin Zhou. Robust and optimal control. Prentice Hall PTR, 1996.